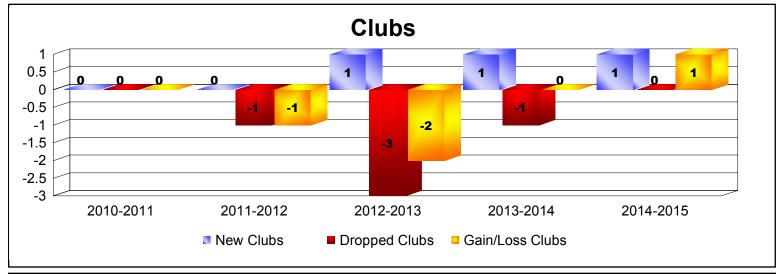
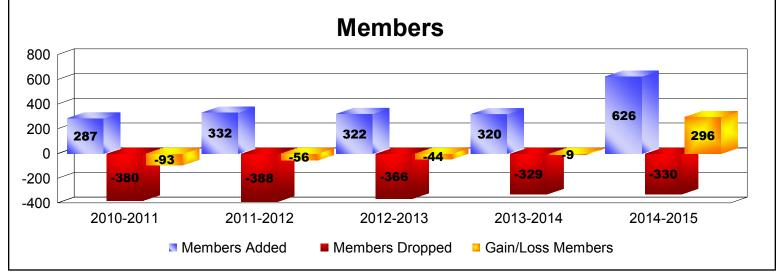
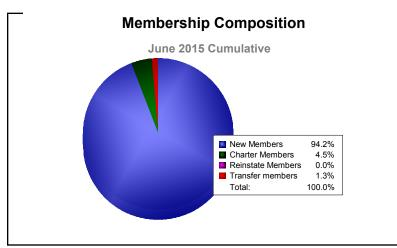
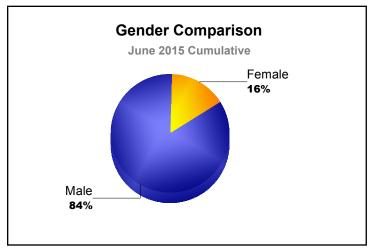
District 335 C
As of June 2015 Cumulative

Year	New Clubs	Dropped Clubs	Gain/ Loss Clubs	New Members	Charter Members	Reinstate Members	Transfer Members	Total Member Added	Total Members Dropped	Gain/ Loss Members
2010-2011	0	0	0	280	0	4	3	287	-380	-93
2011-2012	0	-1	-1	325	0	4	3	332	-388	-56
2012-2013	1	-3	-2	282	23	7	10	322	-366	-44
2013-2014	1	-1	0	283	32	3	2	320	-329	-9
2014-2015	1	0	1	590	28	0	8	626	-330	296
Average	1	-1	0	352	17	4	5	377	-359	19









MBR0065 Page 1 of 1 7/23/2015 9:10:05AM